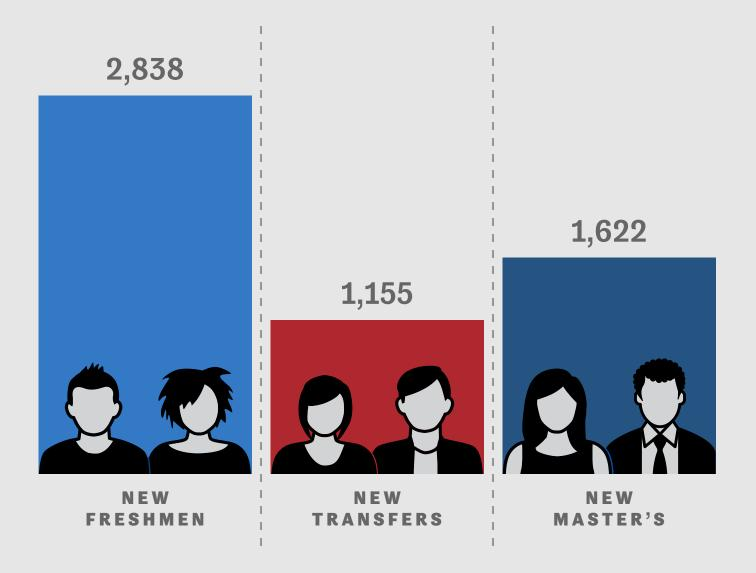



### FALL 2021 NEW STUDENT ENROLLMENT



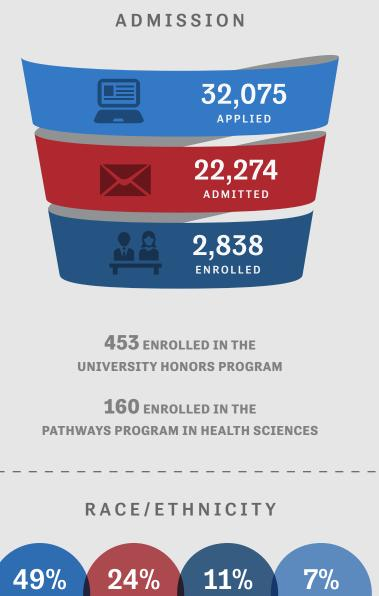
Numbers based on degree-seeking students.



DEPAUL UNIVERSITY

## FALL 2021 NEW ENROLLMENT PROFILE:

**NEW FRESHMEN** 



# CHICAGO 23% 37% OTHER ILLINOIS 3%

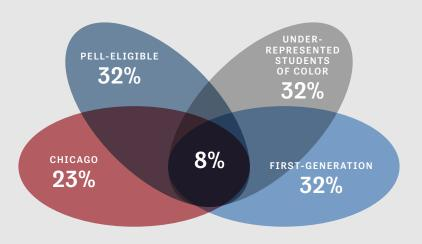
TOP 3 FEEDER STATES ARE CALIFORNIA, MICHIGAN, AND OHIO. 37%

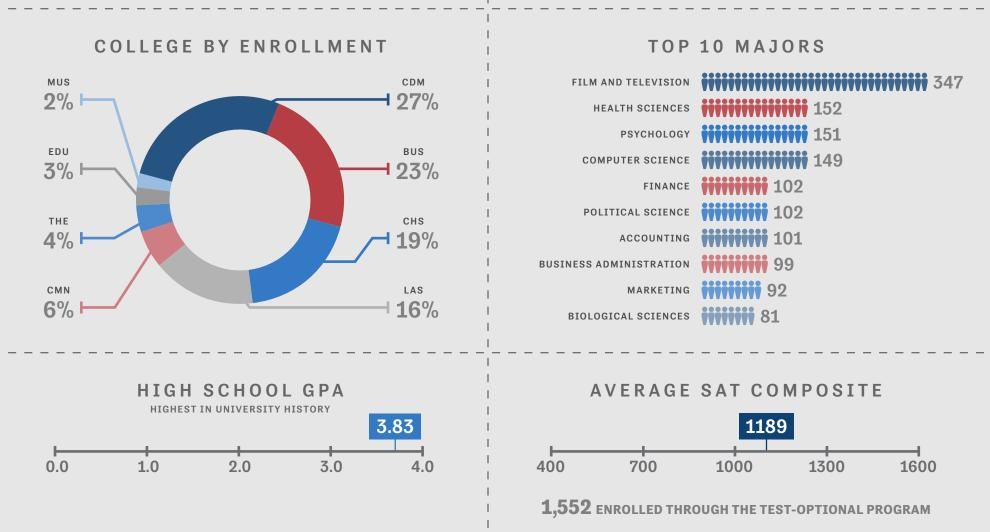
\*OUT-OF-COUNTRY 1%

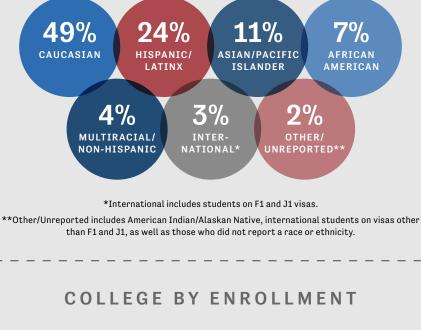
**REGIONAL BREAKOUT** 

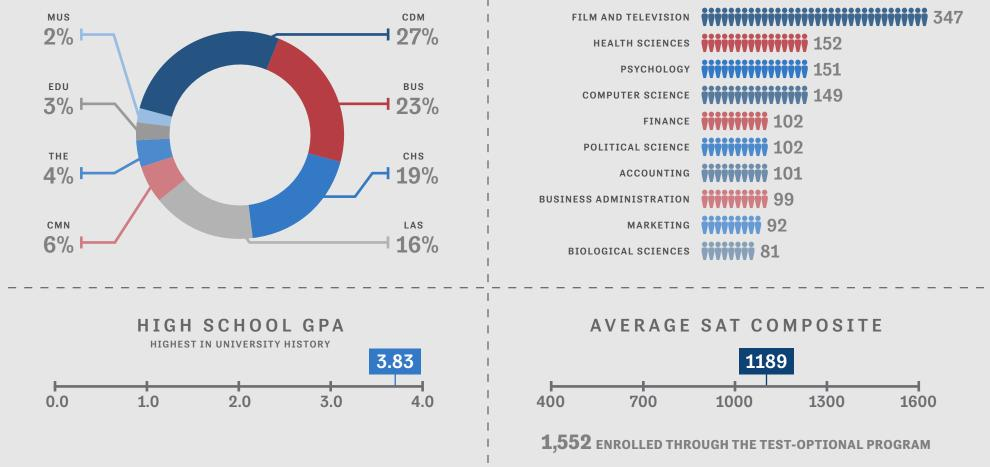
**86** INTERNATIONAL STUDENTS BASED ON F1 OR J1 VISA STATUS

#### MISSION VALUES









Regional breakouts are based on parents' address. | Numbers may not add to 100% due to rounding. | Numbers based on degree-seeking students.

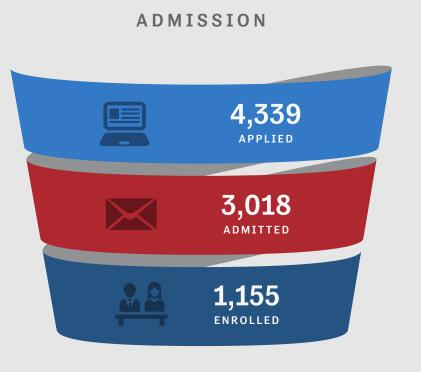
INSTITUTIONAL RESEARCH AND MARKET ANALYTICS AND MARKETING COMMUNICATIONS

DEPAUL UNIVERSITY

## FALL 2021 NEW ENROLLMENT PROFILE:

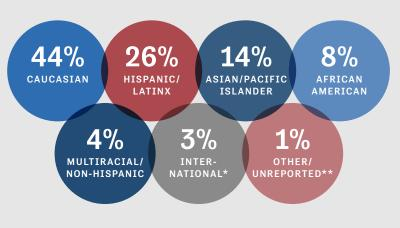
**NEW TRANSFERS** 





**85** ENROLLED THROUGH THE **DEPAUL ADMISSION PARTNERSHIP PROGRAM (DAPP)** 

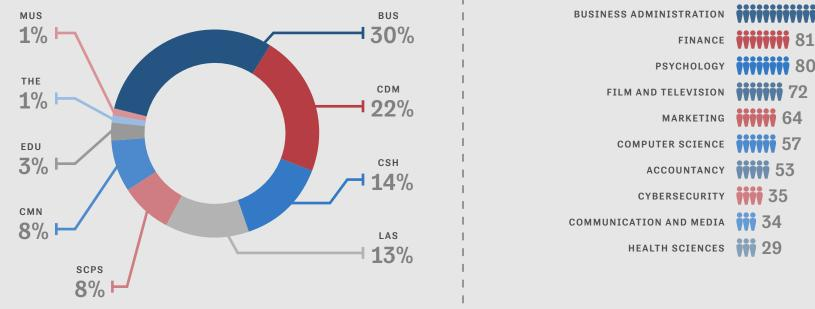
#### RACE/ETHNICITY

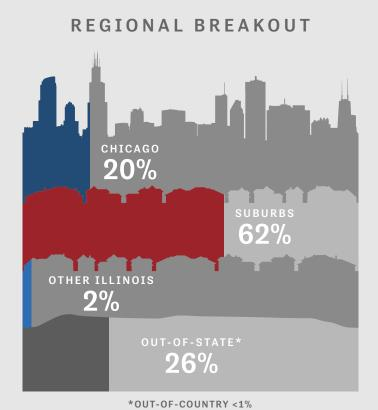


\*International includes students on F1 and J1 visas.

\*\*Other/Unreported includes American Indian/Alaskan Native, international students on visas other than F1 and J1, as well as those who did not report a race or ethnicity.

#### COLLEGE BY ENROLLMENT







BASED ON F1 OR J1 VISA STATUS

#### **TOP 10 COMMUNITY COLLEGE FEEDERS**

- HARPER COLLEGE COLLEGE OF DUPAGE OAKTON COMMUNITY COLLEGE **95** COLLEGE OF LAKE COUNTY HAROLD WASHINGTON COLLEGE WILBUR WRIGHT COLLEGE **i 4**9 MORAINE VALLEY COMMUNITY COLLEGE ELGIN COMMUNITY COLLEGE TRITON COLLEGE
  - JOLIET JUNIOR COLLEGE

#### **TOP 10 MAJORS**

BUSINESS ADMINISTRATION 131



Regional breakouts are based on first mail address submitted by student. | Numbers may not add to 100% due to rounding. | Numbers based on degree-seeking students.



DEPAUL UNIVERSITY

## FALL 2021 NEW ENROLLMENT PROFILE:

**NEW MASTER'S** 

CHICAGO 30%

> SUBURBS 31%

> > 28%

\*OUT-OF-COUNTRY 1%

COUNSELING COUNSELING 101

MANAGEMENT

NURSING

MBA

ACCOUNTING **44** 

**6**4

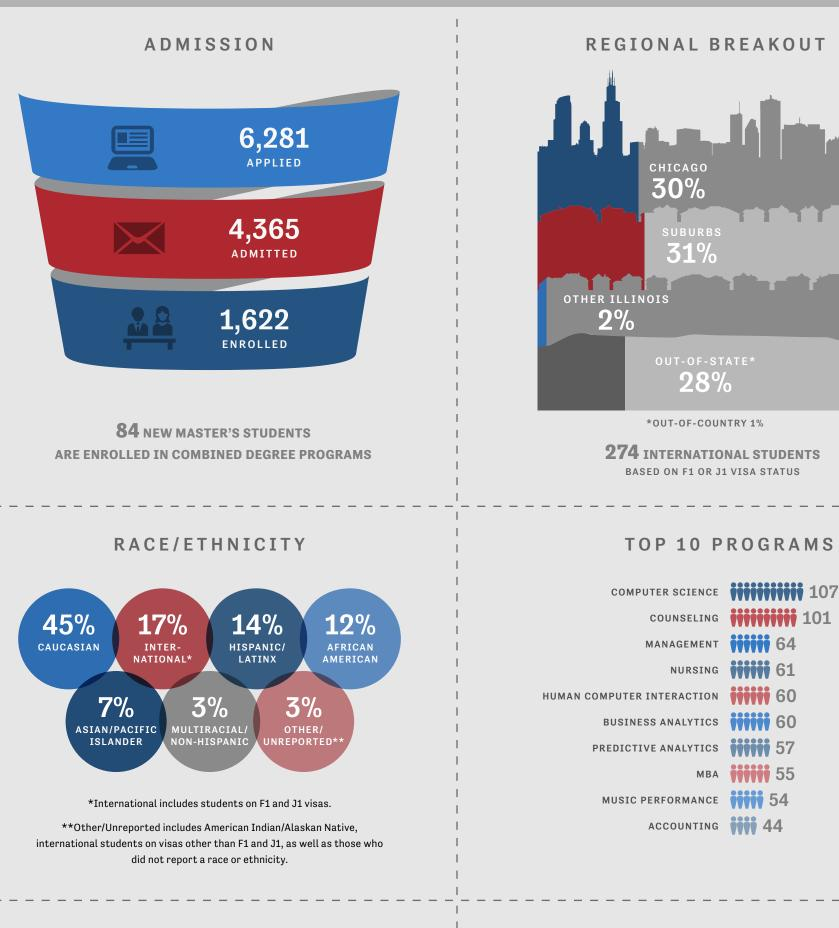
**iii** 61

**ii** 60

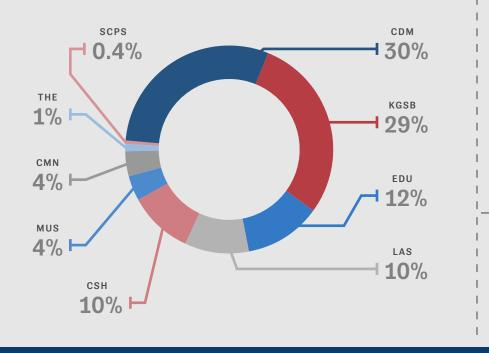
60

**iii** 57 55

**iiiii** 54

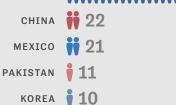


#### COLLEGE BY ENROLLMENT



**OF ORIGIN** 

**TOP COUNTRIES** 



#### THIS FALL, **898** GRADUATE STUDENTS, OR **13%**, ARE DOUBLE DEMONS.



Regional breakouts are based on first mail address submitted by student. | Numbers may not add to 100% due to rounding. | Numbers based on degree-seeking students.